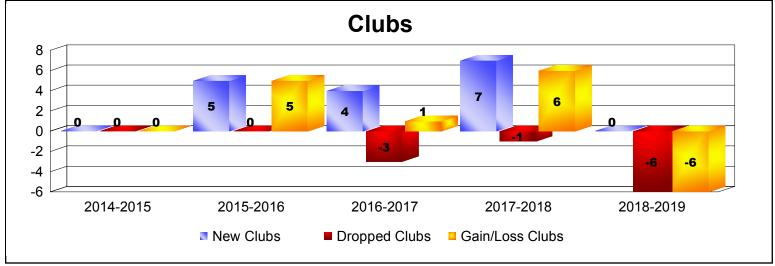
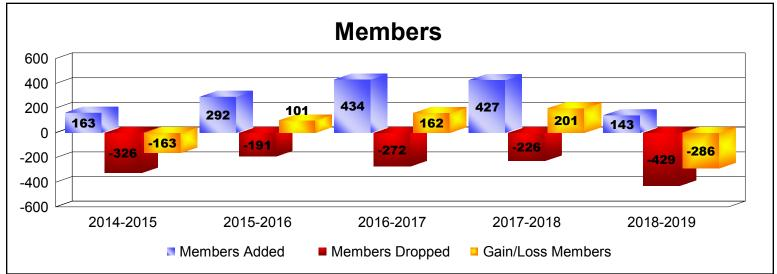
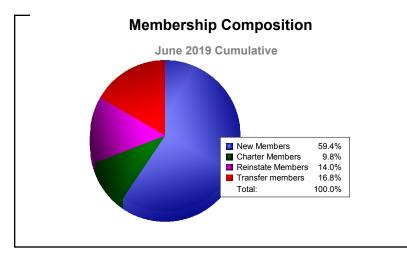
District 310 D

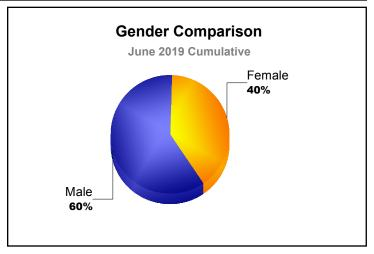
As of June 2019 Cumulative

Year	New Clubs	Dropped Clubs	Gain/ Loss Clubs	New Members	Charter Members	Reinstate Members	Transfer Members	Total Member Added	Total Members Dropped	Gain/ Loss Members
2014-2015	0	0	0	146	4	10	3	163	-326	-163
2015-2016	5	0	5	151	120	16	5	292	-191	101
2016-2017	4	-3	1	307	109	4	14	434	-272	162
2017-2018	7	-1	6	210	208	2	7	427	-226	201
2018-2019	0	-6	-6	85	14	20	24	143	-429	-286
Average	3	-2	1	180	91	10	11	292	-289	3









MBR0065 Page 1 of 1 10/3/2019 3:08:47PM